



DISCLAIMER

Please note that the information provided in this newsletter regarding historical profit/losses from racing investments is for informational purposes only. It should not be considered as financial or investment advice.

Investing on horse and greyhound racing involves a degree of risk, and past performance is not necessarily indicative of future results. The outcomes of horse races are subject to various factors and uncertainties that can influence the results.

We strongly encourage all readers to exercise caution and to bet responsibly. Set a budget for your betting activities and only wager amounts that you can afford to lose.

Gambling can be addictive, and if you or someone you know is struggling with gambling-related issues, we recommend seeking professional help or contacting relevant support organizations.

By accessing and using the information in this newsletter, you acknowledge that you understand the risks associated with gambling and that you assume full responsibility for any actions you take based on the information provided.

All pages and content within this newsletter are explicitly 18+ only. Gamble Responsibly. Visit www.gamblinghelponline.org.au or call Gambling Help on 1800 858 858.

TABLE OF CONTENTS – THIS EDITION



TITLE	DESCRIPTION
MAIN	 Summary Social Media Top Rated Value Runners Horses (April 2024) Greyhounds (April 2024)
HISTORICAL ANALYSIS	Statfreaks Value – Fixed Odds vs BSP Strike Rate Statfreaks Track Analysis - Rider Flemington: Moonee Valley Caulfield Sandown Lakeside Sandown Hillside
VIRTUAL DATA TABLES	 Statfreaks Virtual Data Tables Advanced Jockey Analysis (AUS) - HR Top Rider Upcoming Data Performers (AUS) - HR Top Rider/Trainer Combo Last 15 – Upcoming (AUS) - HR Upcoming Runner Top Early Speed – Top 20 (AUS) – GH Upcoming Runner Top Rating Win Percentage (AUS) - GH
RIDER/TRAINER TRACKING SUMMARY UPDATE	Refreshed/Updated Rider/Trainer Tracking Table. Rider Trainer Combo's
OUR METHODOLOGY	 High level detail with the tools and systems we use to generate analysis and insights. Contact us



SUMMARY

In this May 2024 edition of the Statfreaks newsletter, we continue our mission to equip our readers with the most comprehensive racing insights and analytics. As your guide through the complex landscape of horse and greyhound racing, we aim to enrich your investment strategies with in-depth historical data and forward-looking predictions.

Our coverage this month spans a detailed exploration of top-rated value runners from April 2024, showcasing notable performances uncovering some interesting insights with comparing fixed odds and Betfair Starting Prices.

We have further enhanced our newsletter with extensive analyses of rider strike rates across several major tracks in Victoria. These insights are designed to provide a nuanced understanding of which jockeys consistently deliver strong performances at specific tracks, thereby enabling our readers to make more informed decisions.

Additionally, our virtual data tables are a cornerstone of this edition, offering advanced jockey analysis and highlighting upcoming top performers. These tools are crafted to help you navigate the complexities of racing investments with greater precision and to uncover high-value investment opportunities.

As always, we advocate for responsible gambling and urge our readers to invest within their means. Our goal at Statfreaks is not just to inform, but also to foster a community of well-informed, responsible investors who appreciate the deep analytics and strategic insights we provide.

Thank you for trusting us as your preferred source of racing analytics. We're committed to continually enhancing our services to help you achieve success.

Happy Racing!

David Vitali CEO





FOLLOW STATFRAKS ON SOCIAL FOR DAILY INSIGHTS

X / TWITTER



Statfreaks.com.au (@Stat_Freaks) / X (twitter.com)

https://twitter.com/Stat_Freaks

FACE BOOK



Statfreaks On Facebook

https://www.facebook.com/statfreaks

INSTAGRAM



Statfreaks on Instagram

https://www.instagram.com/stat_freaks/



TOP RATED VALUE RUNNERS – APRIL 2024- HORSES



Here's a compilation of top-rated competitors who secured victories at attractive odds.

Date	Track	Race	Runner	SFR	FP	SP Close	SP Op-Cls Mvt%	SP Op-Cls Mvt-Ind	Betfair WinSP	Betfair PlaceSP
28/04/2024	Rockhampton	7	Namazu	+4.7	1	\$14.7	18%	DRIFT	\$18.3	\$3.9
7/04/2024	Sunshine Coast Poly	7	You'll Be Mist	+4.8	1	\$13.0	44%	DRIFT	\$16.8	\$3.6
27/04/2024	Rosehill	2	Everyone's A Star	+5.3	1	\$11.3	-39%	SHORT	\$12.0	\$4.9
28/04/2024	Taree	7	Zanardee's Lane	+4.9	1	\$10.3	56%	DRIFT	\$11.0	\$3.2
25/04/2024	Bathurst	7	Lady Shenanigans	+4.7	1	\$10.0	17%	DRIFT	\$11.4	\$3.1
9/04/2024	Swan Hill	5	Koyuga Breeze	+5.6	1	\$8.7	-11%	SHORT	\$9.7	\$3.3
6/04/2024	Caulfield	6	Legacies	+6.1	1	\$8.5	35%	DRIFT	\$9.1	\$3.2
29/04/2024	Goulburn	3	Bloomin' Ready	+5.9	1	\$8.5	47%	DRIFT	\$11.0	\$2.8
18/04/2024	Pakenham	5	The Big Heist	+4.2	1	\$8.3	6%	DRIFT	\$9.9	\$3.0
17/04/2024	Canterbury Park	8	Sicilian	+6.1	1	\$8.2	15%	DRIFT	\$9.0	\$2.8

We had "Namazu" on top in our pre-race StatFreaks ranking which delivered sensational returns with Betfair, achieving a win of \$18.3 and a place of \$3.9

				RAT	INGS	& RAN	IKS			SFR PREDICTED COMMENTRY
	RUNNERS (12)	SFR	SLB	RK	RKT	SET	W%	P%	COMMENTRY 1	COMMENTRY 2
* 3	Namazu	+4.7		- 1	8	3	25.9%	51.1%	Best rated jockey in race	HWS:26%, MWP:\$5.0
₩ 7	Arentee	+4.0	-0.7	2	10	2	22.1%	47.3%		Expect to settle near leader
★ 1	Strait Acer	+3.9	-0.1	3	11	9	21.5%	46.7%		
★ 6	Mishani Sniper	+1.5	-2.4	4	25	8	12.9%	35.5%		
	Mishani Sniper	+1.5	-2.4	4		9	12.0%	35.5%		

"You'll Be Missed" had the best rated rider onboard in the race and was predicted by the StatFreaks AI to be the top selection. Betfair once again delivering excellent value with a return of \$16.8 for the win and \$3.6 for the place!.

			RAT	NGS	& RAN	IKS			SFR PREDICTED COMMENTRY	
RUNNERS (8)	SFR	SLB	RK	RKT	SET	W%	P%	COMMENTRY 1	COMMENTRY 2	COMMENTRY 3
1 You'll Be Mist	+4.8	-	- 1	5	6	26.5%	51.7%	Best rated jockey in race	HWS:26%, MWP:\$5.0	Can flash home late
4 Gemelon Bolt	+4.7	-0.1	2	6	1	25.9%	51.1%	Predicted to lead		Suits the distance
2 Kavak	+2.7	-2.0	3	12	3	15.6%	40.1%		On Pace	
8 Hodgson	+0.7	-2.0	4	20	5	11.1%	32.7%		Great late closing speed	Can flash home late
8 Hodgson	+0.7	-2.0	4	50	0	11'130	32.7%		Great late closing speed	Can flash home late

- Analysis only factors in rides that had a valid betfair SP. SP Close is an average of closing fixed odd prices.
- · Past performance is not an indicator for future performance.
- Further insights can be accessed via www.statfreaks.com.au



TOP RATED VALUE RUNNERS – APRIL 2024- GREYHOUNDS





Here's a compilation of top-rated competitors from last month who secured victories at attractive odds.

DATE	TRACK	RACE	DISTANCE	NAME	вох	SFR	RKT	FP	AVGSP	BFSP
16/04/2024	Warragul	10	400	CLASSY KAYLA	1	+3.7	7	1	\$ 24.1	\$30.5
24/04/2024	Albion Park	9	395	TOMMY AIR	2	+3.7	3	1	\$ 11.7	\$15.5
15/04/2024	Shepparton	5	390	IMMERSIVE	1	+4.2	1	1	\$ 12.2	\$12.2
11/04/2024	Warragul	5	400	BRAEMAR SHEENA	2	+4.9	1	1	\$ 7.4	\$ 9.3
1/04/2024	Ballarat	3	390	HARTLAND PRINCE	1	+4.4	2	1	\$ 5.9	\$ 6.4
24/04/2024	Richmond	3	520	TAMIKA BANNER	3	+3.8	1	1	\$ 5.3	\$ 6.0
12/04/2024	Geelong	2	460	DARK LIGHTNING	7	+4.0	7	1	\$ 4.6	\$ 5.8
17/04/2024	Mandurah	9	400	ZIPPING WILBUR	4	+4.0	1	1	\$ 5.4	\$ 5.6
10/04/2024	Sale	7	510	BEAR HAND	1	+5.8	1	1	\$ 5.1	\$ 5.5
9/04/2024	Geelong	5	400	LILY CRACKERS	2	+3.9	6	1	\$ 5.0	\$ 5.1

From Box 1, "Classy Kayla" ranked in the Top 5 at the meeting, and best in the race. The Betfair SP returned great value at \$30.5.



"Tommy Air" ranked 2nd at the meeting, we had him on top in the race, and delivered fantastic value at \$15.5 on the Betfair SP.

				R	ATING	5 &	KANK	S		COMMENT
EARLY SPEED NO NAME	вх	ES	ESR	ECI	SFR	RK	RKT	W%	P%	
8 × DESTINI IGNAZIO	0 8	+1.0	2		+1.3	3	26	20.6%	53.9%	
OBLIGING BILL	7	-0.7	6		-3.1	8	70	7.9%	32.0%	
6 🛨 JIMARY TEXAS	6	+0.3	3		+0.7	4	32	17.6%	49.4%	
5 JAMAICA HONE	Y 5	-0.7	6	-	-2.4	7	63	9.1%	33.9%	Chance may collide early with inside runner
4 ANNA BELLA	4	-1.8	7		-1.6	6	55	10.4%	36.8%	
3 \star SET THE STAGE	3	+0.2	4		+1.4	2	25	20.9%	54.4%	
₹ ★ TOMMY AIR	2	+1.7	-1		+3.7	1	2	36.9%	75.4%	Ranked 2nd across entire meeting
1 \pm HOTEL WHISKY	ONE 1	-0.2	5		+0.2	5	37	15.8%	46.9%	Optimum box, SFR +0.2 lengths advantage

- Analysis only factors in rides that had a valid betfair SP
- Past performance is not an indicator for future performance.
- RK = 1, RKT between 1 and 8
- Further insights can be accessed via www.rapro.com.au database platform and www.statfreaks.com.au

RACING ANALYTICS— BACKWARDS SIMULATION

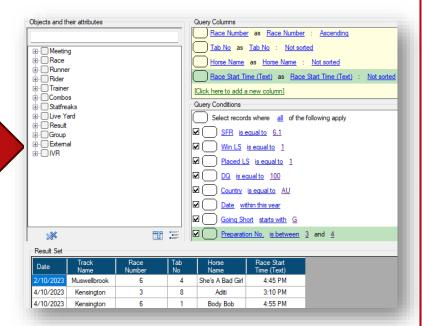


The RAPRO Expert Form Module lets you create and refine your own models. By exploring pre-race factors, you can develop historical models, then use them for upcoming events to find potential investments efficiently.

Objects and their attributes ⊞- Runner ■ Rider . ☐ Trainer Combos ⊞- Live Yard Select records where all of the following apply - Result SFR is equal to 6.1 ⊕- Group Placed LS is equal to 1 DQ is equal to 100 Country is equal to AU Date within this year Going Short starts with G **XX** Preparation No. is between 3 and 4 Result Set 32.0% 19 41.0% 22 4.5% 11.7% 25.2% 2023 18.0% -35.5% 55.0% 2023 36.0% 71.0% -35.0% 2023

HISTORICAL

UPCOMING



Require more info?

27.4%

28.1%

22.8%

15.3%

22.4%

18.5%

6.0%

ENQUIRE NOW

CONVERT



2023



LAY BETTING — BETFAIR

Welcome to lay betting, a unique betting strategy on Betfair. Unlike traditional betting where you bet on an outcome to happen, lay betting allows you to bet against an outcome.

In horse racing, when you lay a horse, you're betting it won't win. If any other horse wins, your bet wins. If the horse you laid wins, your bet loses. Essentially, you're acting as the bookmaker.

The odds in lay betting are reverse of traditional betting. For example, if you lay a horse at odds of 4.0 with a \$10 stake, you'll win \$10 if the horse loses. However, if the horse wins, you'll have to pay out \$30. The liability (the amount you could lose) in lay betting can often be more than the amount you stand to win.

In essence, lay betting is a valuable tool that, once mastered, can significantly broaden your betting strategy.



Ready to take the next step? Click here to get started with Lay Betting on Betfair!



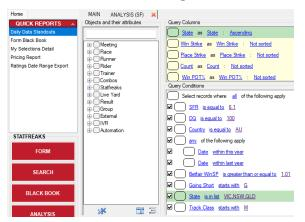
BETFAIR STARTING PRICE (BSP) – THE VALUE WITH STATFREAKS

Our analysis showcases the distinct advantage and value of using Statfreaks ratings coupled with the Betfair Starting Price (BSP).

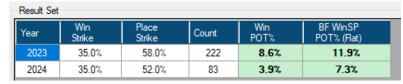
Over the rolling year 2023/2024 on Metro Tracks across NSW/QLD/VIC on Good tracks, we observed a marked variance in Profit On Turnover (POT%) when comparing the average fixed win price to BSP, with all commissions factored in and isolating the Statfreaks 6.1 rated runners.

The results demonstrate a clear financial benefit, with BSP consistently outperforming traditional fixed odds, highlighting the superior value utilising the BSP.

FILTERS



2023/2024 Rolling







- Ready to take the next step? Click <u>here</u> to get started with Lay Betting on Betfair!
- Take your analysis to the next level! <u>Inquire</u> about the Racing Analytics software today and start making informed decisions like a pro.



STRIKE RATE ANALYSIS



OVERVIEW – STRIKE RATE ANALYSIS

In this month's edition and subsequent issues of our newsletter, we will be focusing our analysis on key strike rates for a variety of tracks across each major state within Australia.

This detailed analysis aims to deliver profound insights into which jockeys consistently perform well at specific venues and assess areas where our Statfreaks ratings have been exceptionally successful.

Our goal is to provide our readers with a comprehensive understanding of performance dynamics at different tracks, helping them to make informed decisions based on historical data and trends.

The upcoming Analysis in this edition is focused on Thoroughbred Victoria Metro Tracks, Riders and our Statfreaks Rating.

- the Betfair Profit on Turnover "POT%" and Profit & Loss "P/L" calculation includes commissions deducted.
- Analysis only factors in rides that had a valid betfair SP
- Past performance is not an indicator for future performance.
- Further insights can be accessed via www.rapro.com.au database platform.



FLEMINGTON— RIDER STRIKE RATE ANALYSIS



Rider Name	Win Strike	Place Strike	Count	Win POT%	Place POT%	BF WinSP POT% (Flat)	BF PlaceSP POT% (Flat)
Michael Dee	32.0%	52.0%	25	94.4%	0.8%	124.2%	13.6%
Tim Clark	27.0%	36.0%	11	126.4%	-17.3%	145.5%	1.2%
Blaike Mcdougall	27.0%	45.0%	11	228.2%	46.4%	282.0%	58.0%
Jamie Kah	26.0%	48.0%	54	28.3%	-13.7%	55.0%	-4.7%
Damien Oliver	25.0%	54.0%	24	40.8%	6.7%	55.2%	13.8%
Damian Lane	23.0%	45.0%	60	20.3%	-11.0%	31.2%	-3.3%
Ms Celine Gaudray	22.0%	34.0%	32	-21.9%	-29.7%	-17.8%	-24.9%
Ben Melham	21.0%	66.0%	29	-23.4%	57.2%	-15.1%	71.6%
Ms Laura Lafferty	20.0%	30.0%	10	-15.0%	-40.0%	-11.6%	-37.9%
Beau Mertens	20.0%	65.0%	20	-22.0%	19.0%	-12.1%	31.0%
Billy Egan	20.0%	25.0%	20	-22.5%	-49.0%	-18.7%	-46.1%

Filters Used:

DQ is equal to 100
☑ Country is equal to AU
☑ Beffair WinSP is greater than or equal to 1.01
☑ State starts with VIC
☑ Track Class starts with M
☑ Track Name is equal to Flemington
☑ any of the following apply
☑ Date within this year
☑ Date within last year

☑ Count is greater than or equal to 10

Ranked In Top 4 on our Statfreaks Ratings, displaying strike rates 20% or above within 2023 to current.

Important note:

- the Betfair Profit on Turnover "POT%" and Profit & Loss "P/L" calculation includes commissions deducted.
- Analysis only factors in rides that had a valid betfair SP
- Past performance is not an indicator for future performance.
- Further insights can be accessed via www.rapro.com.au database platform.

Michael Dee:

Win Strike Rate: 32.0%Place Strike Rate: 52.0%

Count: 25 rides

Michael Dee leads with strong win and place strike rates, with the highest return observed on Betfair's WinSP at an impressive 124.2%. His profitability is notable in both win and place stakes, with the place stakes showing good returns on Betfair as well (13.6%). Michael Dee's performance suggests that betting on him through Betfair significantly enhances potential returns compared to average fixed SP.

Tim Clark:

Win Strike Rate: 27.0%Place Strike Rate: 36.0%

· Count: 11 rides

Tim Clark has a solid win strike rate with the highest profitability coming from Betfair's WinSP at 145.5%. Although his place strike rate is lower, the returns from placing bets on him are also decent on Betfair. His performance shows that he can yield substantial gains, especially in win bets on Betfair, despite fewer overall rides.

Blake Mcdougall:

Win Strike Rate: 27.0%Place Strike Rate: 45.0%

Count: 11 rides

Blake Mcdougall stands out with the absolute highest return among the top three riders on Betfair's WinSP at an extraordinary 282.0%. His place return on Betfair is also the highest among his statistics at 58.0%. This indicates that Blake is an exceptionally profitable choice for Betfair bettors, with his returns on win bets being the most lucrative.

Conclusion:

In this analysis, Betfair consistently shows higher returns compared to average fixed SP, particularly evident in the win stakes. Each of the top riders achieves their best returns via Betfair, with Blake Mcdougall's results being particularly striking. For bettors looking for high-value bets, these riders provide compelling evidence that Betfair might offer superior value, especially on win stakes where the potential for profit is significantly enhanced.



MOONEE VALLEY – RIDER STRIKE RATE ANALYSIS



Rider Name	Win Strike	Place Strike	Count	Win POT%	Place POT%	BF WinSP POT% (Flat)	BF PlaceSP POT% (Flat)
Opie Bosson	45.0%	82.0%	11	-4.5%	27.3%	-1.5%	44.3%
Thomas Stockdale	32.0%	50.0%	22	86.4%	23.6%	103.7%	48.8%
Ben Allen	31.0%	54.0%	13	61.5%	12.3%	79.0%	16.9%
Craig Newitt	30.0%	40.0%	10	60.0%	-23.0%	72.1%	-17.5%
Ben Melham	29.0%	50.0%	28	13.2%	-10.4%	20.8%	-4.6%
Rhys Mcleod	27.0%	55.0%	11	27.3%	0.0%	45.7%	-11.6%
Carleen Hefel	27.0%	57.0%	44	14.5%	-3.2%	15.1%	0.7%
Declan Bates	26.0%	48.0%	23	-20.4%	-24.8%	-15.2%	-22.8%
Billy Egan	26.0%	41.0%	27	44.1%	-15.2%	69.6%	-6.3%
Damian Lane	25.0%	54.0%	63	-26.8%	-16.0%	-21.4%	-13.1%
Ethan Brown	24.0%	47.0%	17	25.9%	-10.0%	55.0%	-0.3%
Blake Shinn	24.0%	56.0%	71	13.0%	-1.0%	25.2%	6.7%
Mark Zahra	22.0%	57.0%	23	-19.6%	-3.0%	-13.0%	-0.2%
Ms Celine Gaudray	22.0%	44.0%	63	-11.7%	-26.2%	0.3%	-22.4%
Daniel Moor	22.0%	33.0%	18	22.8%	-33.3%	36.3%	-34.4%
Jamie Mott	20.0%	50.0%	10	88.0%	22.0%	111.7%	26.5%

Filters Used:

DQ is equal to 100
☑ Country is equal to AU
☑ Betfair WinSP is greater than or equal to
☑ State starts with VIC
✓ Track Class starts with M
☑ Track Name is equal to Moonee Valley
any of the following apply
Date within this year
☑ Date within last year
☑ Count is greater than or equal to 10
RK is between 1 and 4

Ranked In Top 4 on our Statfreaks Ratings, displaying strike rates 20% or above within 2023 to current.

Important note:

- the Betfair Profit on Turnover "POT%" and Profit & Loss "P/L" calculation includes commissions deducted.
- Analysis only factors in rides that had a valid betfair SP
- Past performance is not an indicator for future performance.
- Further insights can be accessed via <u>www.rapro.com.au</u> database platform.

Opie Bosson:

Win Strike Rate: 45.0%Place Strike Rate: 82.0%

Count: 11 rides

Opie Bosson shows the highest win and place strike rates. His profitability is especially remarkable in the place markets, with both average fixed SP and Betfair showing positive returns. Notably, his Betfair returns are superior, highlighting the benefit of higher payouts on this platform..

Thomas Stockdale:

- Win Strike Rate: 32%Place Strike Rate: 50.0%
- Count: 22 rides

Thomas Stockdale ranks second with strong win and place rates and the best overall profitability, particularly on Betfair. His returns are exceptionally high, particularly in win bets on Betfair, making him a highly profitable rider to bet on in these races.

Ben Allen:

- Win Strike Rate: 31.0%
- Place Strike Rate: 54.0%
- Count: 13 rides

Ben Allen also demonstrates impressive strike rates and solid profitability across both betting platforms. Like the others, his Betfair returns outshine those from the average fixed SP, again emphasizing the value of using Betfair for potentially greater returns.

Conclusion:

This analysis confirms a trend where Betfair often provides more favourable returns than average fixed SP, as seen with all three riders. Each rider's significant positive returns on Betfair, especially in win bets, suggest that this platform might offer better odds or reduced margins compared to traditional bookmakers. This insight could be crucial for bettors looking to maximize their returns by choosing the right platform and bets based on rider performance data at specific tracks



CAULFIELD – RIDER STRIKE RATE ANALYSIS



Rider Name	Win Strike	Place Strike	Count	Win POT%	Place POT%	BF WinSP POT% (Flat)	BF PlaceSP POT% (Flat)
Craig Williams	30.0%	48.0%	27	-27.4%	-27.8%	-23.1%	-24.0%
Blake Shinn	30.0%	61.0%	44	32.0%	17.5%	41.1%	25.3%
Daniel Stackhouse	27.0%	64.0%	22	63.6%	30.0%	76.3%	39.5%
Michael Dee	26.0%	42.0%	31	2.3%	-22.9%	10.6%	-15.9%
Luke Currie	25.0%	42.0%	12	-10.0%	-11.7%	-5.6%	-16.6%
Jamie Mott	23.0%	38.0%	13	84.6%	-14.6%	131.5%	-14.6%
Carleen Hefel	22.0%	44.0%	18	47.2%	-7.8%	52.3%	-0.1%
John Allen	21.0%	29.0%	24	70.4%	-33.8%	105.6%	-31.7%
Harry Coffey	20.0%	40.0%	10	64.0%	-1.0%	74.8%	13.0%

Filters Used:

☑ DQ is equal to 100
Country is equal to AU
Betfair WinSP is greater than or equal to 1.01
State starts with VIC
☑ Track Class starts with M
☑ Track Name is equal to Cauffield
any of the following apply
☑ Date within this year
Date within last year
☑ Count is greater than or equal to 10
☑ RK is between 1 and 4

Ranked In Top 4 on our Statfreaks Ratings, displaying strike rates 20% or above within 2023 to current.

Important note:

- the Betfair Profit on Turnover "POT%" and Profit & Loss "P/L" calculation includes commissions deducted.
- Analysis only factors in rides that had a valid betfair SP
- Past performance is not an indicator for future performance.
- Further insights can be accessed via www.rapro.com.au database platform.

Craig Williams:

- Win Strike Rate: 30.0%Place Strike Rate: 48.0%
- Count: 27 rides

Craig Williams shows a consistent win and place strike rate with average negative returns on both average fixed SP and Betfair. However, the negative impact is slightly less on Betfair, indicating better returns from this platform compared to fixed odds. It's Clear that many of Craigs rides have been <u>over bet</u>and not much value being found with the jump/closing price.

Blake Shinn:

- Win Strike Rate: 30.0%Place Strike Rate: 61.0%
- · Count: 44 rides

Blake Shinn, with the highest place strike rate among the top riders, also exhibits less negative profitability on Betfair compared to the average fixed SP, particularly in the place betting market, showcasing the advantage of betting through Betfair for potentially mitigating losses.

Daniel Stackhouse:

- Win Strike Rate: 27.0%Place Strike Rate: 64.0%
- Count: 22 rides

Daniel Stackhouse stands out for having a good number of rides and best performance in terms of profitability, especially on Betfair. His returns from Betfair are markedly better, highlighting a significantly reduced loss in betting returns, especially in place bets.

Conclusion:

Across all three top riders, Betfair returns are notably higher, compared to the average fixed SP. This pattern suggests that Betfair might offer more favourable odds or better opportunities, which can be particularly beneficial for individuals seeking more efficient betting strategies. This demonstrates the potential value in using Betfair as a betting platform for following top riders, ranked within our Top 4 at specific tracks.



SANDOWN LAKESIDE – RIDER STRIKE RATE ANALYSIS



Rider Name	Win Strike	Place Strike	Count	Win POT%	Place POT%	BF WinSP POT% (Flat)	BF PlaceSP POT% (Flat)
Jordan Childs	32.0%	58.0%	31	21.9%	18.1%	28.5%	38.1%
Ms Jaylah Kennedy	30.0%	40.0%	10	82.0%	-7.0%	101.1%	3.1%
Jamie Kah	29.0%	36.0%	14	-9.3%	-42.1%	-2.3%	-41.0%
Carleen Hefel	29.0%	71.0%	21	28.1%	46.7%	36.6%	57.4%
Thomas Stockdale	27.0%	64.0%	11	7.3%	50.0%	24.2%	57.3%
Jye Mcneil	27.0%	64.0%	22	25.9%	19.1%	39.6%	24.0%
Craig Williams	25.0%	56.0%	16	25.6%	11.9%	36.5%	9.7%
Luke Nolen	25.0%	75.0%	12	35.0%	36.7%	49.5%	53.1%
Mark Zahra	24.0%	57.0%	21	6.7%	-1.4%	18.0%	-0.2%
John Allen	23.0%	50.0%	22	-2.7%	-8.2%	-4.9%	2.1%
Wiremu Pinn	23.0%	54.0%	13	58.5%	0.8%	96.7%	11.6%
Damian Lane	23.0%	41.0%	22	11.8%	-20.5%	14.6%	-17.3%
Ben Melham	21.0%	50.0%	14	-17.1%	-16.4%	-12.6%	-5.4%
Blake Shinn	20.0%	46.0%	35	-2.9%	-15.4%	12.2%	-14.0%

Filters Used: DQ is equal to 100

COUNTY IS EQUALD NO
Betfair WinSP is greater than or equal to
☑ State starts with VIC
☑ <u>Track Class</u> starts with M
☑ Track Name is equal to Sandown Lakesic
any of the following apply
☑ Date within this year
Date within last year

☑ Count is greater than or equal to 10

Select records where all of the following apply

Ranked In Top 4 on our Statfreaks Ratings. displaying strike rates 20% or above within 2023 to current.

Important note:

- the Betfair Profit on Turnover "POT%" and Profit & Loss "P/L" calculation includes commissions deducted.
- Analysis only factors in rides that had a valid betfair SP
- Past performance is not an indicator for future performance.
- Further insights can be accessed via www.rapro.com.au database platform.

Jordan Childs:

- Win Strike Rate: 32.0% Place Strike Rate: 58.0%
- Count: 31 rides

Jordan Childs tops the list with the highest win strike rate. He demonstrates solid profitability in both win and place markets, with notable returns in the win category. His consistent performance across a significant number of rides suggests a reliable betting option.

Ms Jaylah Kennedy:

- Win Strike Rate: 30.0% Place Strike Rate: 40.0%
- Count: 10 rides

Ms Jaylah Kennedy stands out with a remarkable win POT% among her limited number of rides, showing exceptional performance in the win market. However, her place returns are less favourable, which indicates a strong but somewhat inconsistent performance.

Carleen Hefel:

- Win Strike Rate: 29.0%
- Place Strike Rate: 71.0%
- Count: 21 rides

Carleen Hefel shows excellent performance in both win and place markets, with especially high returns in the place category. Her higher place strike rate and profitability suggest she's a very safe bet for place stakes.

Conclusion:

These riders demonstrate robust performances in their respective markets, with notable profitability on average fixed SP. However, when considering the overall impact of Betfair in the conclusion, the data across the board suggests that returns on Betfair are generally higher, which might indicate that for investors looking to maximize their earnings, placing bets through Betfair could be more advantageous. This is particularly evident with riders like Wirremu Pinn and Luke Nolen, who exhibit exceptionally high Betfair returns, highlighting its potential for higher profitability.



SANDOWN HILLSIDE – RIDER STRIKE RATE ANALYSIS



Rider Name	Win Strike	Place Strike	Count	Win POT%	Place POT%	BF WinSP POT% (Flat)	BF PlaceSP POT% (Flat)
Wiremu Pinn	31.0%	69.0%	16	101.9%	36.3%	114.6%	44.9%
Jamie Kah	29.0%	49.0%	35	-3.7%	-19.7%	5.0%	-18.3%
Jordan Childs	27.0%	45.0%	33	2.1%	-23.9%	8.4%	-16.7%
Ms Celine Gaudray	27.0%	51.0%	37	10.8%	-9.7%	20.3%	-5.4%
Carleen Hefel	25.0%	47.0%	36	90.3%	-6.1%	123.9%	-0.6%
Luke Nolen	24.0%	29.0%	17	-19.4%	-57.6%	-13.2%	-54.8%
Damian Lane	23.0%	44.0%	52	-22.1%	-21.7%	-15.2%	-18.2%
Billy Egan	23.0%	46.0%	26	-32.3%	-0.4%	-31.5%	16.3%
Ethan Brown	20.0%	40.0%	15	-41.3%	-27.3%	-36.2%	-18.0%
Michael Dee	20.0%	35.0%	20	-15.5%	-41.5%	-12.7%	-36.0%

Filters Used:

DQ is equal to 100
☑ Country is equal to AU
Betfair WinSP is greater than or equal to
State starts with VIC
☑ Track Class starts with M
☑ Track Name is equal to Sandown Hillside
any of the following apply
☑ Date within this year
Date within last year
☑ Count is greater than or equal to 10
RK is between 1 and 4

Select records where all of the following apply

Ranked In Top 4 on our Statfreaks Ratings, displaying strike rates 20% or above within 2023 to current.

Important note:

- the Betfair Profit on Turnover "POT%" and Profit & Loss "P/L" calculation includes commissions deducted.
- Analysis only factors in rides that had a valid betfair SP
- Past performance is not an indicator for future performance.
- Further insights can be accessed via www.rapro.com.au database platform.

Wirremu Pinn::

- Win Strike Rate: 31.0%Place Strike Rate: 69.0%
- Count: 16 rides

Wirremu Pinn showcases an exceptional win profitability with a POT of 101.9%, making him the top performer in terms of win bets. His high place strike rate also contributes to a solid return in place bets, emphasizing his reliability and effectiveness as a top choice for bettors.

Jamie Kah:

- Win Strike Rate: 29.0%Place Strike Rate: 49.0%
- Count: 35 rides

Jamie Kah, while having a decent win strike rate, shows negative profitability in both win and place bets on average fixed SP. This suggests that while she is a frequent choice among bettors, her returns might not always align with the expectations based on strike rates alone.

Carleen Hefel:

- Win Strike Rate: 25.0%
- Place Strike Rate: 47.0%
- Count: 21 rides

Ms Carleen Hefel stands out with impressive win profitability at 90.3%. Although her place returns are slightly negative, her strong win rate and high win profitability mark her as a valuable pick for win bets.

Conclusion:

The analysis of these top riders indicates a significant variance in performance and profitability. While some riders like Wirremu Pinn and Ms Carleen Hefel show high win profitability, others like Jamie Kah might not yield the expected returns despite a good strike rate. It's also noteworthy from the broader data that Betfair often provides higher returns, especially evident in Wirremu Pinn's Betfair WinSP of 114.6%, suggesting that for certain riders, Betfair could offer better value, aligning with higher profitability than fixed odds betting. This trend reinforces the advantage of using Betfair for potentially maximizing betting returns.



UNLOCK EXCLUSIVE ACCESS TO TOP RATED RUNNERS

Elevate your selection strategy with our VIP Horse Racing Intel. Subscribers gain unparalleled insights with:

- Daily SFR Rating Reports
- Comprehensive CSV Data Files
- Advanced Statistical Data Tables
- Exclusive Jockey Stats Profiles
- Daily Standout Reports

Subscribe Now for VIP Access & Back Data

Dive deeper into horse racing analytics and secure your edge in the market. Visit <u>Statfreaks VIP Access</u> to start your subscription.

SUBSCRIBE HERE



Make informed decisions with Statfreaks – where data meets strategy.



VIRTUAL DATA TABLES

To gain full access to our comprehensive virtual tables and leverage the power of Statfreaks ratings for horse and greyhound racing, follow this link to sign up for a subscription. Unlock a world of data-driven insights today!



VIRTUAL DATA TABLES - SUMMARY

In the upcoming slides, we will delve into a selection of key virtual tables, showcasing the powerful integration of Statfreaks ratings for both horse and greyhound racing.

These tables show how we use advanced data analytics to improve investment strategies. By viewing these tables daily, you'll see how our advanced ratings and insights can greatly help with making decisions in racing investments.

Stay tuned to discover the depth of information and analytical prowess that our virtual tables bring to the racing community.





SIGN-UP

To gain full access to our comprehensive virtual tables and leverage the power of Statfreaks ratings for horse and greyhound racing, follow this <u>link</u> to sign up for a subscription. Unlock a world of data-driven insights today!



VIRTUAL TABLE – ADVANCED JOCKEY ANALYSIS

HORSE RACING:



Our research has consistently shown that the significance of jockeys in racing is often underestimated in the market.

Unlike most systems that focus predominantly on profiling horses, we emphasize the impact of the jockey. Traditional form guides and betting tools typically analyse races in a detailed, runner-by-runner format. However, our approach uses advanced tools and data analytics to offer a fresh perspective, especially in jockey challenge markets where finding a valuable jockey-horse combination is key.

Our Jockey Analysis data table simplifies this process by sorting jockeys based on win strike rates, helping users quickly spot potential winners.

TRACK -	RACE -	DIS TYPE 📤	RIDER -	PREDICTED SETTLE A	RIDES A	WIN SR 🔻	PLC SR 📤	MKT EDGE 🐣	NO 📤	HORSENAME A	SFR A	RNK 📤
08/05/2024												
Ascot	7	SPRINT	William Pike	LEAD	61	36%	59.0%	\$1.50	6	Janny	5.0	1
Gawler	3	MIDDLE	Jacob Opperman	LEAD	19	32%	53.0%	\$2.30	3	Thermodynamic	4.9	1
Eagle Farm	9	SPRINT	Michael Rodd	LEAD	13	31%	62.0%	\$7.30	9	Metalart	6.1	1
Sandown Lakeside	5	MIDDLE	Daniel Stackhouse	LEAD	60	27%	48.0%	\$1.40	4	Gallant Prince	3.4	
Gawler	5	SPRINT	Jason Holder	LEAD	43	23%	49.0%	\$4.10	2	Sioux Warrior	3.9	
Ascot	9	MIDDLE	Jarrad Noske	LEAD	30	20%	50.0%	\$3.10	3	Protege	5.0	
Eagle Farm	8	MIDDLE	Damien Thornton	LEAD	43	19%	56.0%	\$-0.90	5	Boom In The Dark	6.1	
Ascot	1	SPRINT	Jason Brown	LEAD	32	19%	53.0%	\$1.00	7	Magic Belle	2.8	
Warwick Farm	3	SPRINT	Sam Clipperton	LEAD	17	18%	59.0%	\$0.50	16	Amelita	0.3	
RACE TRACK	RACE♥	DISTAN	RIDER	lead	From	From			NO			1
					То	То						2

\Rightarrow

Tips with using this virtual table

- Short list rides that have a strong SFR, e.g. 5.0+ and above
- Strong Win SR for their predicted settle, e.g. LEAD 30% or higher.
- Have an historical edge for that scenario.
- Check the form for the runner, ensure its ready for this race, and the
 price available is providing value. A 36% strike rate converts to \$2.7
 (100/36), therefore if the market has it less than \$2.7 then the value
 may not be there.



VIRTUAL TABLE – TOP RIDER UPCOMING DATA PERFORMERS

HORSE RACING:



Our "Top Rider Upcoming Data Performers (AUS)" table highlights riders with historically strong performances under specific RK ratings.

For instance, a riders with a "WIN_RKT_PER" of 28% indicates a high win rate when matched with our top-rated runners.

To maximize value, always cross-check form, replays, and market prices, converting win rates to odds to ensure favourable investments.

Use the provided filters to refine your search for the best potential winners.

DATE -	TRACK -	RACE	NO	NAME -	RIDER -	SFR	RK	RKT	WIN_RK_PER -	WIN_RKT_PER -	PLC_RK_PER -	PLC_RKT_PER -	STAR_RATING A
08/05/2024	Ascot	1	5	Run Pattie Run	William Pike	5.0	1	7	35%	28%	66%	64%	RED
08/05/2024	Eagle Farm	9	10	Amathuba	James Orman	4.3	2	6	25%	38%	55%	72%	YELLOW
08/05/2024	Warwick Farm	2	3	Determination	James Mcdonald	3.1	2	7	20%	28%	45%	58%	YELLOW
DATE	TRACK	F	N.	NAME	RIDER	F	F	F	From	28	From	From	STAR_RATING
		То				То	То	То	То	То	То	То	
						Avg =							
						4.1							

\Rightarrow

Tips with using this virtual table

- · Short list rides that have a strong SFR or RK.
- Strong WIN_RKT_PER, e.g. 28% or higher.
- Check the form for the runner, ensure its ready for this race, and the
 price available is providing value. A 28% strike rate converts to \$3.57
 (100/28), therefore if the market has it less than \$3.57 then the value
 may not be there.



VIRTUAL TABLE – TOP RIDER/TRAINER COMBO LAST 15

HORSE RACING:



Our Top Rider/Trainer Combo Last 15 table highlights strong upcoming rider/trainer combinations with at least 15 rides and a win rate of 33% or more, focusing on runners ranked in the top three for their next race.

This favourite internal tool helps identify in-form riders and trainers with potential winning streaks.

Use the filters provided to narrow down the best runners and values.

Show 5	○ ▼ entri	es											Search	:	
DATE A	TRACK -	RACE	NO	NAME A	RIDER A	TRAINER -	RT15	SFR	RK	RKT	JR 📤	TR 📤	WIN_RK	PLC_RK	STAR_RATING A
08/05/2024	Sandown Lakeside	3	4	Furlanetto	Harry Coffey	T & C Mcevoy	40%	4.4	2	6	2	1	24%	50%	YELLOW
08/05/2024	Eagle Farm	9	10	Amathuba	James Orman	T J Gollan	33%	4.3	2	6	2	1	24%	49%	YELLOW
08/05/2024	Ascot	9	2	Kings Salute	Chris Parnham	D L Morton	33%	4.3	2	11	2	3	24%	49%	YELLOW
08/05/2024	Sandown Lakeside	6	3	Heart Of Glass	Jaylah Kennedy	T & C Mcevoy	33%	4.1	2	8	7	3	23%	48%	YELLOW
08/05/2024	Gawler	7	2	A Touch Frosty	Margaret Collett	Peter Hardacre	33%	3.9	2	7	6	1	22%	47%	YELLOW
08/05/2024	Sandown Lakeside	8	1	Jucconi	Harry Coffey	T & C Mcevoy	40%	3.6	2	10	6	3	20%	45%	YELLOW
08/05/2024	Ascot	8	5	Ima Wild Girl	William Pike	D & B Pearce	40%	2.7	2	22	1	2	16%	40%	YELLOW
08/05/2024	Ascol			Ima Wild Girl	William Pike	D & B Pearce	1037				- 1		10.27	10.2	AETTOM

\Rightarrow

Tips with using this virtual table

- · Short list rides that have a strong SFR or RK.
- Strong RT15, e.g. 33% or higher.
- Check the form for the runner, ensure its ready for this race, and the
 price available is providing value. A 33% strike rate converts to \$3.03
 (100/33), therefore if the market has it less than \$3.03 then the value
 may not be there.

Direct Link to Table: https://www.statfreaks.com.au/top-rider-trainer-combo-last-15-upcoming-aus-55483/

Requires active subscription



VIRTUAL TABLE – UPCOMING RUNNER TOP EARLY SPEED – TOP 20

GREYHOUND RACING:



This data table highlights upcoming greyhounds with strong early speed compared to their competitors, focusing on those ranked in the top 3 of their race and within the top 20 at their meeting.

It further narrows down to display only the top 20 runners based on these criteria.

Use the table filters to refine your selections





Tips with using this virtual table

- · Short list rides that have a strong SFR and RK.
- Strong WSR BX, e.g. 33% or higher.
- Check the form for the runner, ensure its ready for this race, and the
 price available is providing value. A 33% strike rate converts to \$3.03
 (100/33), therefore if the market has it less than \$3.03 then the value
 may not be there.

Direct Link to Table: https://www.statfreaks.com.au/upcoming-runner-top-early-speed-top-20-55450/

Requires active subscription



VIRTUAL TABLE — UPCOMING RUNNER TOP RATING WIN PERCENTAGE

GREYHOUND RACING:



Every few weeks, Statfreaks systems update SFR win, and place strike rates based on field size.

This table displays runners with SFR ratings and historical strike rates, converted to dollar values for an 108% market both win and place.

Runners are then filtered for races with 100% data quality and a 33% or greater historical Win Strike rate for the SFR.

Use the table's filters to refine your choices.

DATE -	TRACK -	RACE	NO A	NAME A	SFR ▼	FRP_WINSR	FRP_PLCSR	108_WFRP	108_PFRP	RKT	RK 📤	BOX	SR_BX	RUN
08/05/2024	Sale	6	8	MY NEO	3.1	41.2%	77.8%	\$2.6	\$1.4	1	1	8	33%	12
08/05/2024	Rockhampton	6	1	WINLOCK ALL OVER	3.0	36.3%	74.7%	\$3.0	\$1.4	2	1	1	33%	9
08/05/2024	Gawler	7	1	SUTTON EBONY	2.8	40.6%	72.1%	\$2.7	\$1.5	1	1	1	50%	12
08/05/2024	Muswellbrook	1	2	COASTAL EXPRESS	2.8	36.1%	74.7%	\$3.0	\$1.4	3	1	2	57%	7
08/05/2024	Richmond	5	5	MIDNIGHT STALKER	2.5	36.6%	68.4%	\$3.0	\$1.6	2	1	5	33%	3
08/05/2024	Cannington	9	1	TURKS DREAM	2.1	38.9%	69.9%	\$2.8	\$1.5	1	1	1	71%	7
08/05/2024	Muswellbrook	2	1	ALL INN AUSSIE	1.2	36.9%	67.5%	\$2.9	\$1.6	1	1	1	33%	12
08/05/2024	Temora	6	1	LEG PRESS	0.5	40.2%	71.6%	\$2.7	\$1.5	1	1	1	60%	5
08/05/2024	Temora	6	8	BIANCAS BOY	0.3	35.3%	66.9%	\$3.1	\$1.6	3	2	8	67%	3
DATE	TRACK	R	NO	NAME	Fr	FRP	FRP	108	108	Fr	Fr	1	33	3
					To					To	To	8	To	To
												8		

$\stackrel{\wedge}{\boxtimes}$

Tips with using this virtual table

- · Short list rides that have a strong SFR and RK.
- Strong SR_BX, e.g. 33% or higher.
- · More than 3 past records/runs.
- Check the form for the runner, ensure its ready for this race, and the
 price available is providing value. E.g. If the 108_WFRP price is \$2.6,
 you want to taking a price on the market greater or equal than \$2.6 at a
 minimum.

Direct Link to Table: https://www.statfreaks.com.au/upcoming-runner-rating-win-percentage-55452/

Requires active subscription



UNLOCK EXCLUSIVE ACCESS TO TOP RATED RUNNERS

Elevate Your Greyhound Racing Strategy

Unlock the full potential of your greyhound racing analysis with our VIP Access:

- Exclusive Statfreaks Rating Reports
- In-depth Statistical Data Tables
- Daily "Top Rated" Runners Highlights
- Access to Advanced Analytics and Insights
- Plus, One Month Back Data for New Subscribers

Get VIP Access Today and Transform Your Approach Visit <u>Statfreaks Greyhound Racing VIP Access</u> for more details and subscription options.

SUBSCRIBE HERE

Your next level of greyhound racing analysis starts here.





JOCKEY/TRAINER REVIEW PROCESS

At the end of each month, we identify the top jockeys and trainers based on our detailed data analysis. These are individuals who have consistently demonstrated exceptional strike rate performance and contributed to profitable outcomes when ranked high on our statfreaks ratings. When a rider/trainer or combo has dropped out of market performance for more than 3 months rolling, they are removed from the tracking table.

You can access a list of top race ranked upcoming runners daily where statfreaks are tracking the rider/trainer and combos from

Web link: www.statfreaks.com.au/top-rider-trainer-performers-tracking-upcoming-aus-56522/

*Requires a valid daily or month subscription

The following sections will present the completed analysis for the past 3 months rolling and provide an update on the tracking table system.

JOCKEY'S (AUD)



The below table display's riders that had a win strike rate equal or above 33% when ranked 1 (Top in race) on our Statfreaks AI ratings and returned a positive profit on turnover over the past 3-months rolling.

These riders are currently in form, and have returned a positive return on investment with the betfair win starting price, and commission factored in.

	S	TATFREAKS TRACKING T	ABLE
TRACKING	JOCKEY	3-Month SR%	BETFAIR POT%-3 - MONTH (FLAT BETTING)
ACTIVE	Braith Nock	33%	18%
ACTIVE	Daniel Stackhouse	38%	41%
ACTIVE	Danny Beasley	42%	31%
ACTIVE	Ethan Brown	45%	66%
ACTIVE	James Mcdonald	40%	15%
ACTIVE	Jamie Mott	33%	31%
ACTIVE	Jason Holder	39%	4%
ACTIVE	Luke Currie	42%	26%
ACTIVE	Troy Turner	45%	21%
ACTIVE	Tyler Schiller	38%	32%

- the Betfair Profit on Turnover "POT%" and Profit & Loss "P/L" calculation includes commissions deducted.
- · Minimum 20 rides.
- Past performance is not an indicator for future performance.
- Further insights can be accessed via <u>www.rapro.com.au</u> database platform.

TRAINER'S (AUD)



The below table display's trainer's that had a win strike rate equal or above 33% when ranked 1 (Top in race) on our Statfreaks AI ratings and returned a positive profit on turnover over the past 3-months rolling.

These trainers are currently in form and their runners are lining up with our top race rank rides. They have returned a positive return on investment with the betfair win starting price, and commission factored in.

	STATFR	EAKS TRACKING	TABLE						
TRACKING	TRAINER	TRAINER 3-Month SR% BETFAIR POT%-3 - MONTH (FLAT							
ACTIVE	C Maher	46%	42%						
ACTIVE	Clinton Taylor	33%	4%						
ACTIVE	G Clarke	37%	25%						
ACTIVE	Michael Freedman	40%	3%						
ACTIVE	P Stokes	33%	38%						
ACTIVE	Symon Wilde	35%	2%						

- the Betfair Profit on Turnover "POT%" and Profit & Loss "P/L" calculation includes commissions deducted.
- · Minimum 20 Runners.
- Past performance is not an indicator for future performance.
- Further insights can be accessed via www.rapro.com.au database platform.

COMBO - RIDER/TRAINER'S (AUD)



The below table display's combo's that had a win strike rate equal or above 33% when ranked 1 (Top in race) on our Statfreaks AI ratings and returned a positive profit on turnover over the past 3-months rolling.

These combos are currently in form together, and have returned a positive return on investment with the betfair win starting price, and commission factored in.

	STATFREAKS TR	ACKING TABLE	
TRACKING	TRAINER	3-Month SR%	BETFAIR POT%-3 - MONTH (FLAT BETTING)
ACTIVE	Damian Lane - M Price & M Kent Jnr	50%	39%
ACTIVE	Daniel Stackhouse - Ben, Jd & Will Hayes	38%	6%
ACTIVE	James Mcdonald - C J Waller	43%	10%
ACTIVE	Jarrod Todd - G Clarke	33%	20%
ACTIVE	Jason Holder - A J Gluyas	53%	41%
ACTIVE	Shannen Llewellyn - Brett Robb	40%	18%
ACTIVE	Tim Clark - G Waterhouse & A Bott	60%	43%

- the Betfair Profit on Turnover "POT%" and Profit & Loss "P/L" calculation includes commissions deducted.
- Minimum 10 rides.
- Past performance is not an indicator for future performance.
- Further insights can be accessed via www.rapro.com.au database platform.



JOCKEY/TRAINER & COMBO UPCOMING

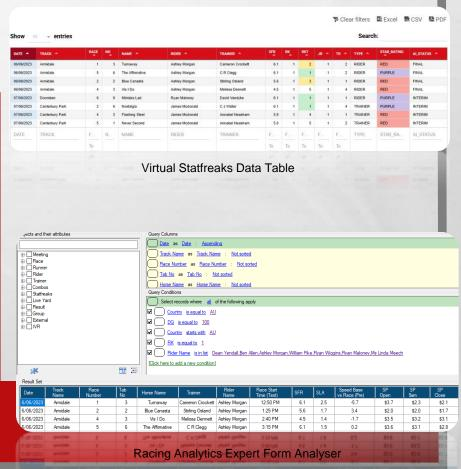
You can obtain a list of upcoming runners daily where statfreaks are tracking the rider/trainer and combos from

✓ The statfreaks membership portal with paid subscription access.

Web link: www.statfreaks.com.au/top-rider-trainer-performers-tracking-upcoming-aus-56522/

Running an analysis model from the racing analytics – expert form database platform with statfreaks module.

Enquire: www.rapro.com.au/enquiry-form/





OUR METHODOLGY

Harnessing the Power of the Racing Analytics Expert Form Database Platform.

Our examination of horse racing data is anchored by the Racing Analytics - Expert Form platform, the Statfreaks plugin, and Betfair's rich historical data.

The Racing Analytics platform is our primary tool for investigating the vast array of data from various races. With it, we scrutinize the performance histories of horses, jockeys, and trainers, and dissect diverse variables.

Statfreaks amplifies our analysis, providing advanced statistical capabilities for pattern recognition and predictive modeling. Betfair's historical data offers a broad base for our exploration, contributing a wealth of information.

For those keen on conducting personal research, the platform is accessible via subscription at www.rapro.com.au. Here, you can engage directly with the same data environment we utilize for our analysis and discover your own unique insights.

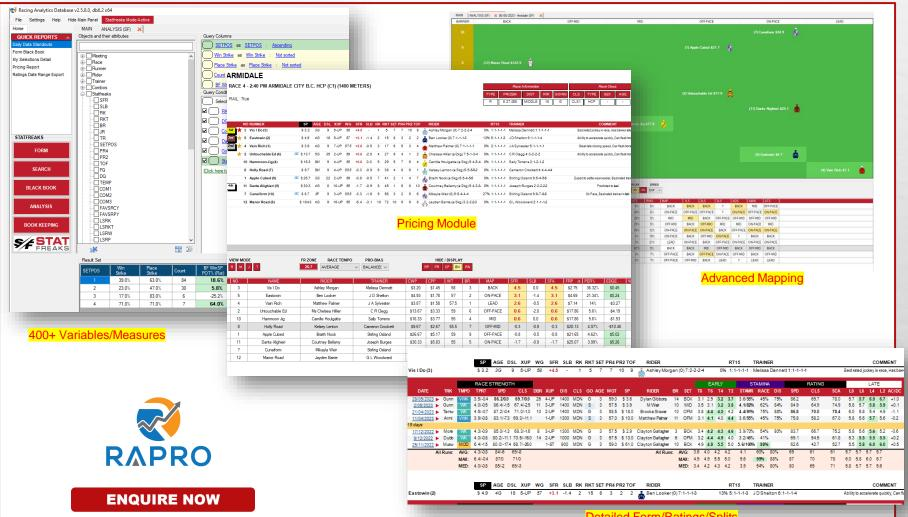


- ✓ 500+ variables pre and post race.
- ✓ Develop your own historical custom-built models.
- ✓ Transform models into shortlisted contenders for future events.
- ✓ Perform backward simulations using Betfair SP Win/Place/Lay.
- ✓ Monitor selections & conduct retrospective analysis.
- Combine Statfreaks AI data with advanced form analysis, mapping, enhanced statistics and race pricing profiles.
- ✓ Speed, Class, *IVR/Sectional Benchmarking & *Live Yard

^{*} Additional Paid Addon/Subscription

RACING ANALYTICS EXPERT FORM – SF MODULE



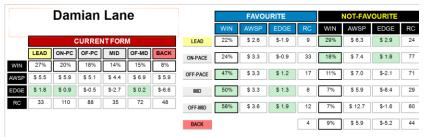


Detailed Form/Ratings/Splits

RACING ANALYTICS EXPERT FORM – MAP PROFILING



The RAPRO Expert Form Module leverages sophisticated statistical analysis to enhance your speed map refinement process. This tool enables you to identify key characteristics of horses and their riders. For instance, it allows you to assess a horse's performance based on its barrier group start, pinpoint optimal positioning for settling during a race, and correlate these insights with the conditions that best suit the rider's strengths.



Displaying "AU" Statistics Only.

Calculated using data between 2023 to 2024 racing seasons, only valid data points, others excluded. Edge values calculated with a historical win average price.



ON-PACE/LEADER

		SETTLE POSITIONS											
	LEAD	ON-PACE	OFF-PACE	MID	OFF-MID	BACK							
WIN	33%	20%	100%	100%									
TOP 3	33%	60%	100%	100%									
RC	3	10	2	1	0	0							

	BARRIER GROUPS									
	1-3	4-7	8-12	13-16	17-24					
WIN	67%	27%	50%							
TOP 3	67%	64%	50%							
RC	3	11	2	0	0					

Calculated using valid data points, others excluded

VIEW MODE VIEW		VIEW	RRAT RACE TEMPO	PRICE	(S) N	ИК% ТО	OP H	IIDE / DISPL	AY	SPD	(S) MA	P			
FR	M V J T	Y HORSE V	3.6 AVERAGE	BALAN	CEI V	100	4 RP	PR CP	BN RN AS	BF EXP	~ -	~			
NO	NAME	RIDER	TRAINER	CWP	CPP	BR	HT3	RWS	MAP Δ	1LS	2LS	3LS	ADS	AWN	AT3
12	Raging Monkey	Ms Laura Lafferty	L E Robertson	\$167.67	\$23.67	1	71%	18%	LEAD	LEAD	LEAD	ON-PACE	ON-PACE	ON-PACE	LEAD
7	Nasraawy	Wiremu Pinn	Gavin Bedggood	\$12.33	\$3.03	4	29%	18%	ON-PACE	ON-PACE	OFF-PACE	ON-PACE	OFF-PACE	ON-PACE	OFF-PACE
1	Viviane	Damian Lane	Mathew Ellerton	\$3.07	\$1.40	9	60%	20%	ON-PACE	LEAD	OFF-PACE	ON-PACE	ON-PACE	OFF-PACE	ON-PACE
2	Rattle And Bang	Sheridan Clarke	D Binaisse	\$15.67	\$3.57	3	40%	7%	ON-PACE	LEAD	ON-PACE	ON-PACE	ON-PACE	LEAD	LEAD
10	Northemero	Daniel Stackhouse	D J Mccarthy	\$69.67	\$11.33	2	75%	14%	OFF-PACE	MID	BACK	OFF-PACE	BACK	MID	OFF-MID
11	Port Albert	Billy Egan	Nick Ryan	\$8.83	\$2.43	10	0%	16%	OFF-PACE	MID	OFF-MID	OFF-PACE	OFF-MID	BACK	MID
3	Extreme Flight	Blake Shinn	A & S Freedman	\$11.00	\$2.80	6	20%	11%	OFF-MID	OFF-MID	OFF-MID	OFF-PACE	?	BACK	BACK
4	Fire	Jye Mcneil	M, W & J Hawkes	\$2.93	\$1.38	8	0%	6%	OFF-MID	ON-PACE	BACK	OFF-PACE	OFF-PACE	ON-PACE	ON-PACE
13	Starz Barwon	Michael Dee	David Brideoake & Matt Jenkins	\$19.33	\$4.07	7	50%	8%	OFF-MID	OFF-PACE	MID	BACK	OFF-MID	OFF-MID	BACK
8	Amegdul	Craig Williams	D J Mccarthy	\$9.17	\$2.50	5	43%	7%	BACK	OFF-MID	BACK	MID	BACK	OFF-MID	OFF-MID

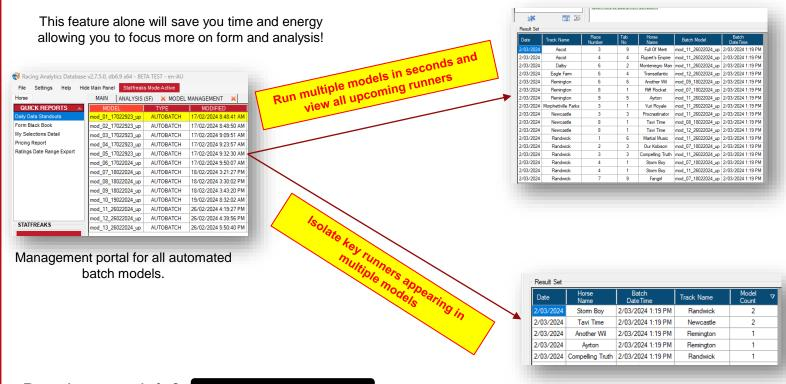


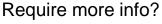
ENQUIRE NOW

RACING ANALYTICS— BATCH MODEL AUTOMATION



Welcome to the Racing Analytics "Batch Model Automation" feature. This enables the automatic execution, display, and recording of upcoming model runners, including their names and timestamps. It facilitates rapid identification of runners across various models, and as data accumulates, it allows for enhanced historical analysis of patterns and performance.





ENQUIRE NOW

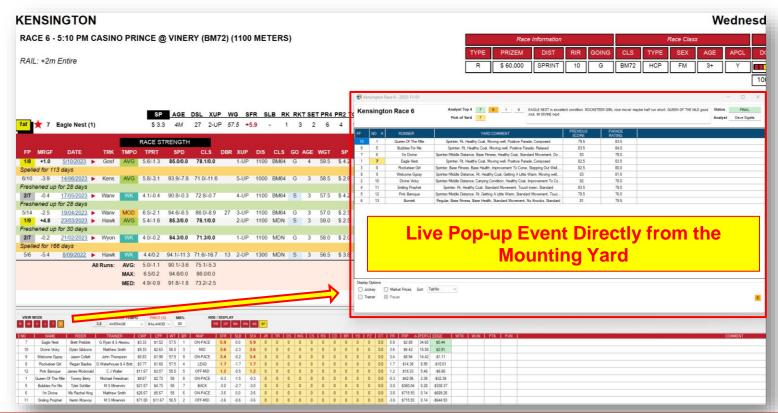


RACING ANALYTICS - SF + LIVE YARD



Get the latest insights from "Racing Analytics" with live, runner-by-runner analysis direct from the mounting yard. Our expert analysts provide in-depth profiles on each horse, focusing on key characteristics that matter. Our advanced algorithms then translate these insights into an essential yard rating.

Enjoy features like live commentary, automatic updates, and top picks for the yard — all with a primary focus on VIC/NSW Metro main events. Elevate your race day experience with concise, expert analysis delivered straight to your newsletter.





Require more info?

ENQUIRE NOW



CONTACT

We hope you enjoyed our newsletter!

If you would like to request specific analysis to be included in upcoming newsletters, we encourage you to use the web contact form provided below. Your requested analysis may be considered for inclusion in our upcoming newsletters.

WEB: WWW.STATFREAKS.COM.AU/CONTACT/

MAIL: PO BOX 4063 ESSENDON FIELDS, AUSTRALIA, VICTORIA 3041

EMAIL: lnfo@statfreaks.com.au